

## Kernel Trick"

Note that Φ(x) appears only in an inner product such as Φ(x)·Φ(y).

$$L(\mathbf{w}, b, \mathbf{\alpha}) = \sum_{i} \alpha_{i} - \frac{1}{2} \sum_{i,j} \alpha_{i} \alpha_{j} y_{i} y_{j} \varphi(\mathbf{x}_{i}) \cdot \varphi(\mathbf{x}_{j})$$

- Therefore if a simple function *K* exists such that  $K(x,y)=\Phi(x)\cdot\Phi(y)$ , then computational burden is reduced.
  - Moreover if *K*(*x*,*y*) is a function of *x*·*y* , much less computation is needed.

## Mercer's theorem

• A function *K* is written in an inner product form:

$$K(x, y) = \sum_{i=1} \lambda_i \phi_i(x) \phi_i(y)$$

if and only if *K* is symmetric and positive semi-definite. i.e.,

$$K(x, y) = K(y, x)$$
  
$$\iint K(x, y) f(x) f(y) dx dy \ge 0 \text{ for any } f(y) dx dy \ge 0$$

where  $\phi_i(x)$  is an eigen function of K(x,y) i.e.,  $\int K(x, y)\phi_i(x)dx = \lambda_i\phi_i(y)$ 

## Common kernel functions

Linear kernel  $K(x, y) = x^T y$ 

polynomial  $K(x, y) = (x^T y + 1)^p \text{ or } (x^T y)^p$ 

RBF  $K(x, y) = \exp(-||x - y||^2/2\sigma^2)$ 

 $K(x, y) = \tanh(\beta_0 x^T y + \beta_1)$  Not positive semidefinite

• An example: For a 2-D vector  $\mathbf{x} = [x_t \ x_2]$ , set  $\mathcal{K}(\mathbf{x}_i, \mathbf{x}_j) = (1 + \mathbf{x}_i^T \mathbf{x}_j)^2$ . Then the following holds for  $\mathcal{K}(\mathbf{x}_i, \mathbf{x}_j) = \phi(\mathbf{x}_i)^T \phi(\mathbf{x}_j)$ :  $\mathcal{K}(\mathbf{x}_i, \mathbf{x}_j) = (1 + \mathbf{x}_i^T \mathbf{x}_j)^2$ .

 $= 1 + x_{i1}^2 x_{j1}^2 + 2 x_{i1} x_{j1} x_{i2} x_{j2} + x_{i2}^2 x_{j2}^2 + 2 x_{i1} x_{j1} + 2 x_{i2} x_{j2}$ 

 $= \begin{bmatrix} 1 & x_{i1}^2 & \sqrt{2} & x_{i1} x_{i2} & x_{i2}^2 & \sqrt{2} x_{i1} & \sqrt{2} x_{i2} \end{bmatrix}^{\mathsf{T}} \begin{bmatrix} 1 & x_{j1}^2 & \sqrt{2} & x_{j1} x_{j2} & x_{j2}^2 & \sqrt{2} x_{j1} & \sqrt{2} x_{j2} \end{bmatrix}$ 

 $= \phi(\mathbf{x}_i)^{\mathsf{T}} \phi(\mathbf{x}_j)$ 

MLF

where  $\varphi(\mathbf{x}) = \begin{bmatrix} 1 & x_1^2 & \sqrt{2} & x_1 x_2 & x_2^2 & \sqrt{2} x_1 & \sqrt{2} x_2 \end{bmatrix}$ 

## SVM: generalization capability

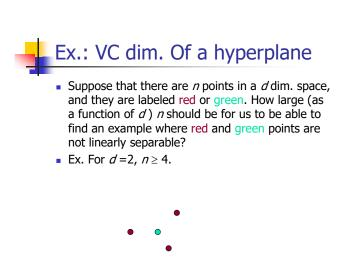
- A classifier with high generalization capability is sought.
- How to get a better generalization performance?
  A larger training dataset
  - Reduce errors for training dataset properly
  - Larger capacity/variance (the number of parameters and/or expressiveness of models)
- In SVM, an error bound for an unseen sample is given based on these values.

# Risk bound by VC dimension

Theoretical risk bound:

 $h(\log(2l/h) + 1) - \log(\eta/4)$ 

- $R(\alpha) \le R_{emp}(\alpha) + \sqrt{\frac{1}{\alpha}}$
- Risk = average error rate
- $\alpha$  the model (parameters define it)
- R<sub>emp</sub> empirical risk, *l* # of observations, *h* VC dim.,
- The expression holds with probability (1-η)
- VC (Vapnik-Chervonenkis) dimension: maximum # of points which can be shattered
  - A point set is shattered if any labeling of the points is realizable by a classfier.
- A very important theoretical property. But not often used.



#### A sketch: theoretical evidence of margin maximization

Vapnik proved the following: VC dim. h of a linear classifier set with margin greater than  $\rho$  has an upper bound:  $D^2$  $, m_0 \} + 1$  $h \leq \min \{$ 

 $\left\|\frac{D^2}{\rho^2}\right\|$ where D is the radius of a smallest hypersphere that encloses all the training examples, and  $m_0$  is the dimension of the sample space.

- Intuitively, this shows that regardless of the dimension  $m_0$  of the sample space, by maximizing the marge  $\rho$  , VC dimension is minimized.
- In this way, we can reduce the complexity of classifiers irrelevant to the dimension of the sample space..

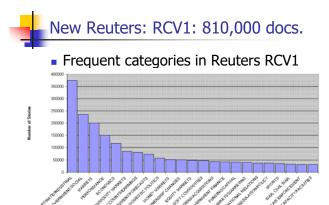
Vapnik 1982: Estimation of Dependences Based on Empirical Data: Springer Series in Statistics (Springer Series in Statistics) Springer-Verlag New York, Inc.

### Ex.: A classic dataset Reuters

- A dataset used quite often
- 21578 documents
- 9603 training, 3299 test articles (ModApte split)
- 118 categories
  - One article could belong to more than one category
  - 118 binary classes
- Average number of categories per 1 document
- 1.24
- 10 categories are significant(among 118 categories)

Significant categories (#train, #test)

• Earn (2877, 1087) Trade (369,119) Acquisitions (1650, 179)
Money-fx (538, 179)
Grain (433, 149) Interest (347, 131)
Ship (197, 89)
Wheat (212, 71) • Crude (389, 189) • Corn (182, 56)



http://about.reuters.com/researchandstandards/corpus/statistics/index.asp

## Performance of SVM

- Many believe SVM has the highest performance.
- Sometimes statistically relevant, sometimes not. There are some that perform similar to SVM.
- Ex.: regularized logistic regression (Zhang & Oles)
  - Tong Zhang, Frank J. Oles: Text Categorization Based on Regularized Linear Classification Methods. Information Retrieval 4(1): 5-31 (2001)
- Comparison: Yang & Liu
  - Yiming Yang, Xin Liu: A re-examination of text categorization methods, 22nd Annual International SIGIR (1999).



### Reuters Text Categorization data set (Reuters-21578) document

REUTERS TOPICS="YES" LEWISSPLIT="TRAIN" CGISPLIT="TRAINING-SET" OLDID="12981" NEWID=

<DATE> 2-MAR-1987 16:51:43.42</DATE>

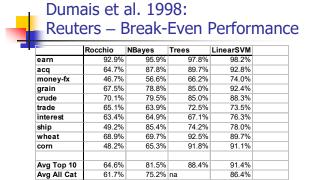
<TOPICS><D>livestock</D><D>hog</D></TOPICS>

<TITLE>AMERICAN PORK CONGRESS KICKS OFF TOMORROW</TITLE> <DATELINE> CHICAGO, March 2 - </DATELINE><BODY>The American Pork Congress kicks off

tomorrow, March 3, in Indianapolis with 160 of the nations pork producers from 44 member states determining industry positions on a number of issues, according to the National Pork Producers Council, NPPC

Delegates to the three day Congress will be considering 26 resolutions concerning various issues, including the future direction of farm policy and the tax law as it applies to the agriculture sector. The delegates will also debate whether to endorse concepts of a national PRV (pseudorabies virus) control and eradication program, the NPPC will be applied to the sector of the se said.

A large trade show, in conjunction with the congress, will feature the latest in technology in all areas of the industry, the NPPC added. Reuter </BODY></TEXT></REUTERS>



#### Break Even: Recall = Precision

Recall: = TP/(TP+TN):

Precision: = TP/(TP+FP);

S. T. Dumais, J. Platt, D. Heckerman, and M. Sahami. Inductive learning algorithms and representations for text categorization. In CIKM-98: Proceedings of the Seventh International Conference on Information and Knowledge Management, 1998.

